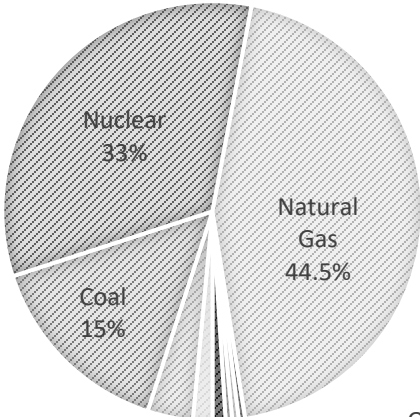
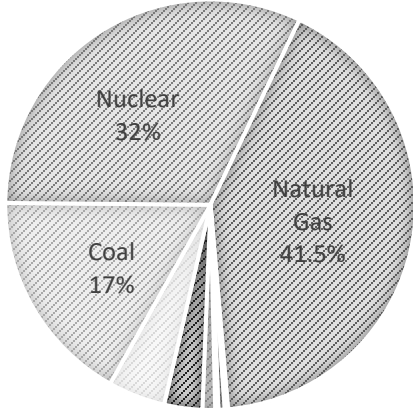
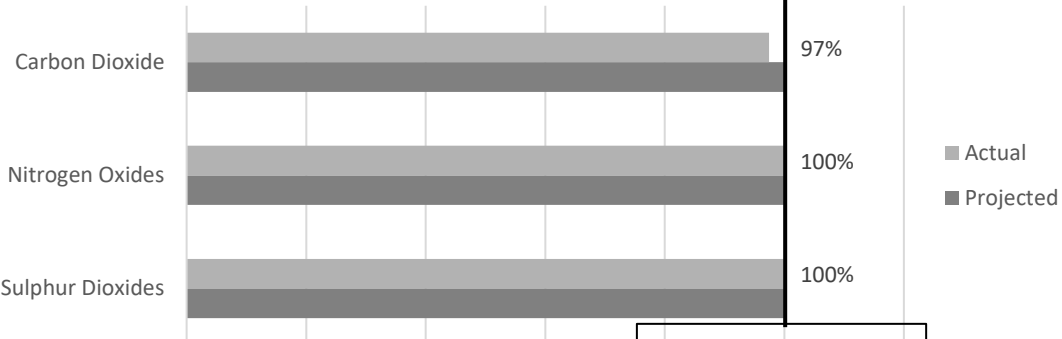


Environmental Disclosure Information – Quarterly Comparisons			
Provision Power and Gas, LLC			
Projected Data for the 2025 Calendar Year			
Actual Data for the Period 01/01/25 to 6/30/25			
Generation Resource Mix - A comparison between the sources of generation projected to be used to generate this product and the actual resources used during this period.	PROJECTED 		ACTUAL 
	Wind 3.5% Solar 1.5% Hydro 1% Biomass 0.5% Other 0.5% Oil 0.5%	Wind 4.5% Solar 3% Hydro 1% Other 0.5% Oil .25% Biomass 0.25%	
Environmental Characteristics– A description of the characteristics associated with each possible generation resource.	Biomass Power	Air Emissions and Solid Waste	
	Coal Power	Air Emissions and Solid Waste	
	Hydro Power	Wildlife Impacts	
	Natural Gas Power	Air Emissions and Solid Waste	
	Nuclear Power	Radioactive Waste	
	Oil Power	Air Emissions and Solid Waste	
	Other Sources	Unknown Impacts	
	Solar Power	No Significant Impacts	
	Unknown Purchased Resources	Unknown Impacts	
Wind Power	Wildlife Impacts		
Air Emissions – Product-specific projected and actual air emissions for this period compared to the regional average air emissions.			
	Regional Average		
Radioactive Waste – Radioactive waste associated with the product.	Type:	Quantity:	
	High-Level Radioactive Waste	Unknown	Lbs./1,000 kWh
	Low-Level Radioactive Waste	Unknown	Ft³/1,000 kWh
With in-depth analysis, the environmental characteristics of any form of electric generation will reveal benefits as well as costs. For further information, contact Provision Power and Gas, LLC d/b/a Provision at Hello@getprovision.com or (800) 930 5427			