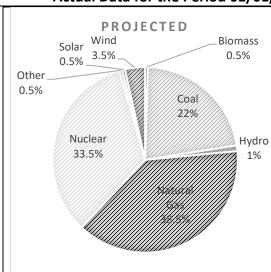
### Environmental Disclosure Information – Quarterly Comparisons

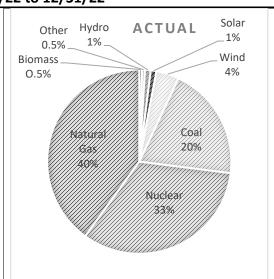
#### Provision Power and Gas, LLC d/b/a Provision

#### **Projected Data for the 2022 Calendar Year**

Actual Data for the Period 01/01/22 to 12/31/22







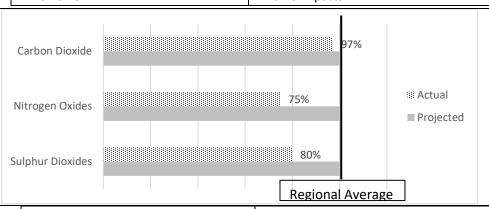
#### Characteristics— A description of the characteristics associated with each possible generation

resource.

**Environmental** 

**Biomass Power** Air Emissions and Solid Waste Coal Power Air Emissions and Solid Waste Hydro Power Wildlife Impacts Air Emissions and Solid Waste Natural Gas Power **Nuclear Power** Radioactive Waste Oil Power Air Emissions and Solid Waste Other Sources **Unknown Impacts** Solar Power No Significant Impacts **Unknown Purchased Resources Unknown Impacts** Wind Power Wildlife Impacts

# Air Emissions – Product-specific projected and actual air emissions for this period compared to the regional average air emissions.



## Radioactive Waste – Radioactive waste associated with the product.

Туре:	Quantity:	
High-Level Radioactive Waste	Unknown	Lbs./1,000 kWh
Low-Level Radioactive Waste	Unknown	Ft³/1,000 kWh

With in-depth analysis, the environmental characteristics of any form of electric generation will reveal benefits as well as costs. For further information, contact **Provision Power and Gas, LLC d/b/a Provision** at www.http://provisionpg.com or by phone at (800) 279-9023.